

International Journal of Innovative Research in Computer and Communication Engineering

(An ISO 3297: 2007 Certified Organization)

Website: <u>www.ijircce.com</u>
Vol. 5, Issue 8, August 2017

A Survey on Brain Fingerprinting

Bharti Sharma, Deepesh Agrawal, Amogh Gadkari, Bhavna Gupta B.E. Student, Department of Computer Science and Engineering, A.I.T.R., Indore, India

ABSTRACT: "Dangerous minds commit dangerous crimes"; to identify these sort of minds there is a technique constructed which will allow us to monitor all the details regarding the crime stored in the criminal's mind. Every crime done or not done should leave some evidences, while the physical evidences can be eradicated or tampered but the evidences stored in criminal's mind will remain in it. Brain Fingerprinting, is the name of technique by which we can access those evidences and identify the criminal. This technique can be implemented on criminal with the help of P300 MERMER and Electroencephalography technologyto track the brain wave originated after seeing some information corresponding to the crime.

KEYWORDS: EEG(Electroencephalography),MERMER(Memory and Encoding Related Multifaceted Electroencephalographic Response).

I. INTRODUCTION

"Crime" is spreading like an arson and the present methodologies including lie detector polygraph test, for identifying the veracity of wrongful doesn't contribute to the adequate result to the crime investigation department. In present world ,due to uprise of technology a new strategy has been incorporated which will connect the brain waves originated by the suspect's mind to the computer with the help of P300 or P300 MERMER technique and the recognition of this brain waves will help the crime investigation department to differentiate between the flawed and the impeccable. This process of connecting brain waves to the system is known as **Brain Fingerprinting**. This technique was introduced by Lawrence A. Farwell (a former researcher at Harvard University) in 1995. And this technique is based on the principle that brain is locus of all human deeds, consequently we can identify the criminal with the help of information entrenched in his cerebrum. In this technique, a series of words, images, audios or any other validations collected by the investigator will be presented in front of the suspect and we know these evidences were bred-in-the-bone of his mind, thus if the person has committed a felony accordingly his brain will produce a different waveform as compared to the waves generated by the impeccable person's mind and it would have been easy in identifying the criminal for the investigator. Brain fingerprinting has been proven 100% accurate in over 120 tests, including tests on FBI agents, US intelligence agency, US Navy, and tests on real-life situations including actual felony. This method can be applied only when the investigator have sufficient and specific information regarding the felony which would only be identified by the offender.

II.P300 MERMER

P300 MERMER(Memory and Encoding Related Multifaceted Electroencephalographic Response) .It is an advanced version of P300 which contains additional features which will contribute to more accurate results moreover, the difference between P300 and P300 MERMER is that **P300** takes 300ms for response and it doesn't include the negative component of the brain and **P300 MERMER** takes 1400 ms as a response time and we are also considering the negative component of the brain waves . P300 MERMER is an event related potential that will respond to the stimuli generated by brain. It uses electroencephalographyfor determining the brain response. Electroencephalography is a technique which will measure the electrical activity from different parts of brain and will show its recording as a visual trace on a paper or on an oscilloscope screen.

III.ELECTROENCEPHALOGRAPHY

An EEG amplifier system is used in this technique which contains electrodes that pick up signals produced by electrical discharge of neurons in the related area of brain .EEG is combination of chips and algorithm in which chips are used to



International Journal of Innovative Research in Computer and Communication Engineering

(An ISO 3297: 2007 Certified Organization)

Website: www.ijircce.com

Vol. 5, Issue 8, August 2017

provide real time EEG monitoring and it is a biomedical signal development module based on aDigital Signal processing (DSP) chip and the algorithm uses recursive ICA algorithm. The EEG analysis contains many types of waves that are related to the signal generated by the brain but it mainly uses five waves that provides particular information. Those special 5 information brain wave are:-

\beta wave : It generates while wrongdoer is in active thinking mode and focuses on the outside world.

α wave: It is generated when the wrongdoer is empty minded and in relaxation mode.

Θ wave: It is generated when the wrongdoer is emotionally stressed, frustrated and suffering from disappointment.

δ wave: It is generated while the wrongdoer is having some physical defects.

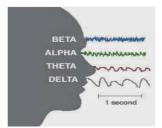


Fig: Waves generated in EEG (http://i3scsvmv.blogspot.in/2012/02/brain-fingerprinting.html)

IV. WORKING

Dr. Farwell used brain as an investigating tool by bringing a revolutionary change and reducing the workload of crime investigation department. He proposed a solution to use the information stored in brain as a form of evidence by collecting the generated brain waves and matching them with the information collected from the crime scene. The accused is asked to wear a special kind of headband which is connected to the computer and the scalp which contains Electroencephalography sensors that will measure the brain wave responses. The connections on the scalp are made at the midline frontal, central and parietal that is linked with the mastoids(behind the ear)and also from the location on the forehead to monitor eye movements. The accused then shown a series of images, words or audio on the monitor screen relating to felony that he had committed whereupon after seeing that information, the signal generated in the form of α , β , γ wave in the person's mind and is collected through the EEG sensors connected in the headband he wears. Those brain signals are then amplified through EEG amplifier and send to the stimulus acquisition computer where it is converted into digital format so that it can be easily apprehended by the command computer and then the signal in digital format is send to the command computer consequently, After analyzing the data at the command computer and generating the result in the form of graph it is shown at the monitor of the invigilator.

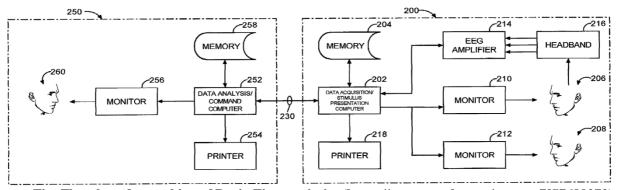


Fig: Flowchart for working of Brain Fingerprinting(https://www.google.com/patents/US7689272)

The result contains three types of stimulus waves which are :-

- 1: Targeted (red in color)
- 2: Probes (blue in color)
- 3: Irrelevant (green in color)



International Journal of Innovative Research in Computer and Communication Engineering

(An ISO 3297: 2007 Certified Organization)

Website: <u>www.ijircce.com</u>
Vol. 5, Issue 8, August 2017

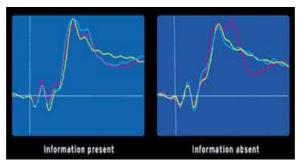


Fig: Waves desc. of "guilty" and "non-guilty" (http://ieeexplore.ieee.org/document/1203074/)

These are the evidences that are shown to the accused ,the targeted are the ones which are relevant to the crime and expected to be known by the criminal, the irrelevant stimulus are the one which have no connection with the crime and the probe stimuli is the one which are relevant to the crime but the subject denies knowing it .After showing these stimulus the result will be generated in the form of a graph consisting of three colored waves red ,green and blue. If the generated probe wave is similar to that of the irrelevant one then the suspect is found "not guilty" and if the waveform of probe is similar to the relevant stimuli then the suspect is found "guilty".

V. EXPERIMENTAL RESULTS

According to previous observations Brain Fingerprinting has assisted us, very much in order to identify accused. Dr. Farwell was once asked by Missouri Sheriff Robert Dawson at Macon County to conduct a Brain Fingerprintingtest on murder suspect JB Grinder who is accused of murdering Julie Helton .It has been proven that the information stored in his brain matches with the information collected at the place where Julie Helton was murdered and later on JB Grinder confessed the murder of Julie Helton and three other women.

Advantages

- 1. Identification of criminal is more quick and scientific.
- 2. Record of 100% accuracy.
- 3. Reduce evasion of justice.
- 4. Access to criminal evidences in the brain.
- 5. Human rights oriented.
- 6. Reduce expenditure of money and other resources in law enforcement.

7.

Disadvantages

- 1. Process is somewhat Expensive.
- 2. The process has Limited scope over certain areas.
- 3. It works on what information stored in the subject's brain but it doesn't give any clue regarding how it goes there.

Applications

- 1: To forestall national threats: In any terrorist act the brain of the terrorist(accused) is always in there planning, executing and recording the crime, thus, there might be chances that specific evidences may or may not be find at the crime scene so with the help of brain fingerprinting using the information collected by the investigator and the information stored in accuser's mind it becomes easier to identify the terrorist and the planners of the terrorist attack.
- **2:Criminal justice:** It has been proven that Brain Fingerprinting test is accurate in 99.9% test so it will be easier to find out the criminal and do justice with the victim.
- **3:Medical field:** In case of Alzheimer's patients , it is helpful to check their progress report while treatment with the help of Brain Fingerprinting.



International Journal of Innovative Research in Computer and Communication Engineering

(An ISO 3297: 2007 Certified Organization)

Website: <u>www.ijircce.com</u> Vol. 5, Issue 8, August 2017

VI. CONCLUSION

Brain fingerprinting has perceived as one of the best techniques which will help us to identify the accused with almost 100% accuracy. It is better than other available techniques like polygraph test, lie detector and fingerprinting test. As in these tests the chances of getting pure evidence is 1% which is not in the case with Brain Fingerprinting because brain doesn't need any command to take note of all details on crime scene as done by accused, it does that automatically. Apart from criminal investigation brain fingerprinting has applications in other fields too.

REFERENCES

- [1].Jackson Olive Aluri, Brain Fingerprinting, International Journal of Advanced Research in Computer Science and Software Engineering, Volume 5, Issue 1, January 2015
- [2]. Upasana M. Bhilota, Dhara J. Patel, Brain Fingerprinting, (IJCSIT) International Journal of Computer Science and Information Technologies, Vol. 4 (1), 2013, 163 166
- [3].Dhiraj Ahuja and Bharat Singh, Brain fingerprinting, Journal of Engineering and Technology Research Vol. 4(6), pp. 98-103, November 2012, Accepted 9 January, 2012
- [4].K. Logeshwari, The Brain Fingerprinting Technology, International Journal of Innovative Research in Computer and Communication Engineering, Vol.2, Special Issue 1, March 2014
- [5]. https://www.youtube.com/watch?v=b9JqEBFNmCg
- [6].https://www.slideshare.net/Vishnudeepu69/brain-fingerprinting-ppt
- [7].http://www.larryfarwell.com/Ruled-Admissible-dr-larry-farwell-brain-fingerprinting-dr-lawrence-farwell.html