

e-ISSN: 2320-9801 | p-ISSN: 2320-9798



INTERNATIONAL JOURNAL OF INNOVATIVE RESEARCH

IN COMPUTER & COMMUNICATION ENGINEERING

Volume 11, Issue 10, October 2023

INTERNATIONAL STANDARD SERIAL NUMBER INDIA

 \odot

Impact Factor: 8.379

9940 572 462

6381 907 438

🛛 🖂 ijircce@gmail.com

🛛 🙋 www.ijircce.com

e-ISSN: 2320-9801, p-ISSN: 2320-9798| www.ijircce.com | |Impact Factor: 8.379 || A Monthly Peer Reviewed & Referred Journal |



|| Volume 11, Issue 10, October 2023 ||

| DOI: 10.15680/IJIRCCE.2023.1110044 |

Making a Custom Transmitter and Receiver Implement on RC Plane

Satyam kumar, Minto Hansraj Singh, Abhijeet Nagnath Sawant

Department of Computer Engineering, Jayawantrao Sawant College of Education, Hadapsar, Pune, Hadapsar, Pune,

Maharashtra, India

ABSTRACT: The project aims to design and implement a custom Transmitter and Receiver system for Radio Controlled (RC) planes, with the primary goal of enhancing control, performance, and functionality beyond the capabilities of commercial off-the-shelf (COTS) solutions. The custom system is envisioned to provide a platform for tailored applications, ranging from precision aerial maneuvers to specialized missions such as aerial surveys and search and rescue operations. The custom Transmitter and Receiver will be designed to offer a higher degree of customization, enabling users to fine-tune control parameters and implement advanced features not readily available in standard RC systems. By leveraging cutting-edge electronics, communication protocols, and control algorithms, the project aims to optimize the overall performance of RC planes, elevating their capabilities in diverse operational scenarios.

KEYWORDS : Arduino Nano, NRF24L01+PA+LAN, Depron sheet, Servo motor, BLDC motor, ESC (Electronic Speed Controller), Battery, Puch rod, Joysticks, Potentiometer, Switch, Toggl Switch

I. INTRODUCTION

We are working on a project to create a long-range transmitter and receiver. This project will help us learn how to build these devices and understand how RF (radio frequency) modules function. Transmitters and receivers are crucial for RC (remote control) enthusiasts and engineers as they enable wireless control of various projects. Our main goal is to use these devices to control other wireless devices. We can also improve and customize them to suit our needs. We plan to test the transmitter and receiver in a real-world setting, such as a test flight or a practical scenario, to ensure they work as intended

Radio-controlled (RC) planes have long been a fascination for hobbyists, enthusiasts, and professionals alike, offering a captivating blend of aviation and remote-control technology. As the demand for more versatile and high-performance RC systems continues to grow, there arises an opportunity to explore the development of a custom Transmitter and Receiver, tailored to address the limitations of conventional off-the-shelf solutions.

This project endeavours to push the boundaries of RC plane control by designing and implementing a bespoke Transmitter and Receiver system. The motivation behind this undertaking lies in the pursuit of enhanced functionality, precision control, and adaptability to diverse operational scenarios. While commercial RC systems provide a solid foundation, the inherent constraints often leave enthusiasts yearning for more customizable features and performance optimization.

II. RELATED INFORMATION

1. *RC Plane Control Systems:*

Explore existing RC plane control systems and their architectures. Study the common communication protocols used in the RC hobbyist community. Understand the typical components found in commercial RC transmitters and receivers.

2. *Wireless Communication Protocols:*

Investigate wireless communication protocols suitable for RC applications (e.g.,

PWM, PPM, SBUS).

Research the advantages and disadvantages of different protocols in terms of range, reliability, and bandwidth.

3. *Microcontrollers and Embedded Systems:*

Learn about microcontrollers suitable for RC applications (e.g., Arduino, STM32, PIC). Explore how to program microcontrollers to handle user inputs, control algorithms, and communication.

International Journal of Innovative Research in Computer and Communication Engineering

| e-ISSN: 2320-9801, p-ISSN: 2320-9798| www.ijircce.com | |Impact Factor: 8.379 || A Monthly Peer Reviewed & Referred Journal |

|| Volume 11, Issue 10, October 2023 ||

| DOI: 10.15680/IJIRCCE.2023.1110044 |

4. *Telemetry Systems:*

Understand telemetry systems and how they can be integrated into RC planes for real time data feedback. Explore telemetry protocols and sensors commonly used in RC applications.

5. Security in Wireless Communication:

Study methods to secure wireless communication channels, including encryption techniques. Explore how to prevent unauthorized access and interference in RC communication systems.

6. Control Algorithms for RC Planes:

Investigate control algorithms used in RC planes for stabilization and manoeuvring. Explore PID (Proportional-Integral Derivative) controllers and other relevant algorithms.

7. *Aviation Regulations*:

Research the regulatory requirements for RC planes in your region. Understand frequency allocation regulations and restrictions.

8. *Open-Source RC Projects:*

Explore open-source projects related to RC plane transmitters and receivers. Participate in relevant communities to share knowledge and learn from others.

9. *Electronics and PCB Design:*

Gain knowledge in electronics and PCB (Printed Circuit Board) design for creating custom circuits. Understand how to design circuits that meet the power requirements of an RC plane.

10. *User Interface Design:*

Explore user interface design principles for RC transmitters.

Understand how to design a user-friendly interface that provides necessary feedback to the operator.

Battery Systems for RC:

Study battery technologies suitable for RC planes and understand the power requirements. Explore methods for optimizing power consumption in the custom Transmitter and Receiver.

11. Wireless Range Testing:

Learn about methodologies for testing the wireless range of your custom system. Understand factors that can affect the range, such as interference and environmental conditions. By delving into these related areas, you can enrich your understanding of the technical aspects and considerations involved in developing a custom Transmitter and Receiver system for RC planes

III. SOFTWARE AND HARDWARE REQUIREMENT

Software requirement: -

Arduino uses a variant of the C^{++} programming language. The code is written in C^{++} with an addition of special methods and functions. Moreover, when you create a 'sketch' (the name given to code files in this language), it is processed and compiled into machine language.

Hardware requirements

Arduino NANO is a low-cost, flexible, and easy-to-use programmable open-source microcontroller board that can be integrated into a variety of electronic projects.

NRF24L01+PA+LANPS2 JOYSTICKS Module, POTENTIOMETERS, TOGGLE SWITCHES, NRF24L01 Adapter Board, Li-ion battery 7.4v, ON OFF, Switch, PCB Board Capacitor 16v,

IV. METHODOLOGY

Project Scope:

1. Objective:

Design and develop a custom Transmitter and Receiver system tailored for enhanced control and performance in RC planes.

2. System Features: Transmitter Features: Ergonomic design for user comfort during operation. Precise and responsive control mechanisms. Advanced control algorithms for improved manoeuvrability.

International Journal of Innovative Research in Computer and Communication Engineering



| e-ISSN: 2320-9801, p-ISSN: 2320-9798| www.ijircce.com | |Impact Factor: 8.379 || A Monthly Peer Reviewed & Referred Journal |

|| Volume 11, Issue 10, October 2023 ||

| DOI: 10.15680/IJIRCCE.2023.1110044 |

Graphical or numeric display for user feedback. Integration of telemetry functions for real-time data.

3. Receiver Features:

Compact design for seamless integration into various RC plane models. Microcontroller-based processing for incoming signals.

Implementation of stabilization algorithms for improved flight control.

Telemetry data acquisition for monitoring essential parameters.

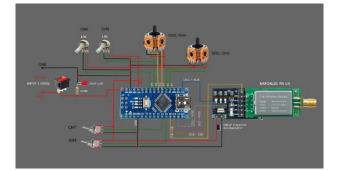
4. Control Algorithms:

Development and implementation of control algorithms to interpret user inputs and generate precise control signals. Optimization of algorithms for stability, responsiveness, and adaptability to different RC plane models.

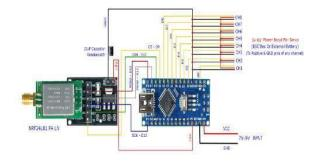
Problem statement

- 1. It has a higher accuracy in sending data.
- 2. It is easy to program and easy to maintain.
- 3. Initial cost is low and maintenance is less.
- 4. Can be implemented on any platform (RC plane, Drone, Machines, Industries, etc.).
- 5. It will resolve the problems of Military Organizations, Such as navigating a risky area.
- 6. In other countries such as the USA have started delivering food for RC planes, After reaching their destination they will drop the food. And slowly it will come down with the help of parachute.
- 7. RC planes are used in weather forecasting, to get accurate changes of weather in future prediction.
- 8. This technology is secure and safe to control.
- 2. Component Selection and Implementation

Transmitter Design



Receiver Design



International Journal of Innovative Research in Computer and Communication Engineering

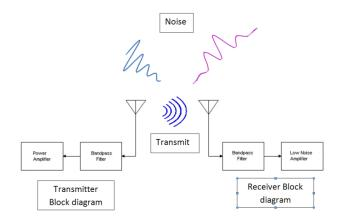
| e-ISSN: 2320-9801, p-ISSN: 2320-9798| www.ijircce.com | |Impact Factor: 8.379 || A Monthly Peer Reviewed & Referred Journal |



|| Volume 11, Issue 10, October 2023 ||

| DOI: 10.15680/IJIRCCE.2023.1110044 |

Flow chart: -



Communication Protocol: -

Implementation of reliable communication protocols between the Transmitter and Receiver. Consideration of options such as PWM, PPM, or custom protocols based on project requirements.

V. CONCLUSIONS

This report presents the design and development of the Transmitter and receiver. The data travels from transmitter to receiver wirelessly without any physical established between them. We are going to and-receiver/ implement it on the RC plane. Sometimes the message or data sent by the receiver may be received late or have a delay in receiving by the receiver.

The implementation of a custom Transmitter and Receiver for an RC plane involves a meticulous and iterative process of design, development, testing, and optimization. Throughout this journey, the goal is to create a system that not only meets the technical requirements but also provides a platform for innovation, customization, and a richer experience in the world of RC aviation'

VII. ACKNOWLEDGMENT

The realization of the custom Transmitter and Receiver system for RC planes has been a collaborative effort that would not have been possible without the support, expertise, and dedication of various individuals and entities.

We extend our heartfelt gratitude to: Project Team:

Our team of engineers, designers, and enthusiasts who contributed their skills, time, and passion to bring this project to fruition. Your collaborative spirit and innovative thinking have been invaluable. Mentors and Advisors:

I would like to express my sincere thanks Mrs.S.A.Kaulage of Jayawantrao Sawant Polytechnic, Hadapsar for guiding us in this project

REFERENCES

- 1. https://robu.in/how-to-make-6-channel-transmitterconnection
- 2. https://www.instructables.com/Homemade-Arduino-Based-Transmitter-and-Receiver/
- 3. https://www.youtube.com/watch?v=TibFAnhJU0U&list=WL&index=10&t=130s
- 4. https://www.youtube.com/watch?v=fhKxrYXaa0A&list=WL&index=12&t=175s











INTERNATIONAL JOURNAL OF INNOVATIVE RESEARCH

IN COMPUTER & COMMUNICATION ENGINEERING

🚺 9940 572 462 应 6381 907 438 🖂 ijircce@gmail.com



www.ijircce.com