

(An ISO 3297: 2007 Certified Organization)

Vol. 4, Issue 4, April 2016

# Zigbee based Wireless Patient Monitoring System using FPGA

L. Arul Leo Felix<sup>1</sup> A.Arockia Faustine<sup>2</sup>D.Sellathambi<sup>3</sup>

PG Scholar, Dept. of ECE., Parisutham Institute of Technology and Science, Thanjavur, Tamil Nadu, India<sup>1,2</sup>

Assistant Professor, Dept. of ECE., Parisutham Institute of Technology and Science, Thanjavur, Tamil Nadu, India<sup>3</sup>

**ABSTRACT:** Technology plays the main role in care not just for sensory devices however conjointly in communication, recording and display device. It's important to observe numerous medical parameters and post operational days. Patient observance systems are gaining their importance because the invasive world senior population will increase demands for caretaking. These systems use wireless technologies to transmit very important signs for medical analysis. The aim of the project is to supply a more robust health care to individuals in additional economic and pertinent friendly manner. This paper aims in style and development of low value, light-weight, transportable Telecardiac system for remote observance of cardiac patients. The project is meant and developed for observance patients remotely employing a wireless communication system .The main aim of this project is to observe the temperature and rate of the patient and show constant to the doctor through GSM technology. In hospitals, patient's temperature should got to be monitored perpetually, that is sometimes done by doctor or different paramedical workers. They observe the temperature of patients perpetually and maintain a record of it. The record will be saved within the tablet within the laptop. Within the planned work includes a patient will management the room devices like fan, light and TV from the bed itself by using android primarily based portable through the Bluetooth protocol. Our planned works were designed using Spartan 3E FPGA and Xilinx ISE tool.

KEYWORDS: Bluetooth protocol, GSM modem, Spartan 3E FPGA, Xilinx ISE tool

### I. INTRODUCTION

The present patient monitor systems in hospitals enable continuous observance of patient very important signs that need the sensors to be hardwired to near, side monitors or PCs, and primarily confine the patient to his single bed. Even once connecting these systems to a specific patient, a paramedical assistant have to be compelled to unceasingly monitor and text all the very important parameters of a given patient by keeping track of all of his/her records manually. Adopting such a technique is error prone and will cause disaster within the case of an individual's error. So as to stay in track of crucial health conditions, a true time health observance system of patient supported GSM, and SMS is intended and developed during this project. This finds huge application within the far off wherever the folks ar out of reach from the intimate doctors; keeping this consider mind best effort is completed to implement a number of the fundamental check of pathological knowledge on the system. thus the whole project will be generally divided into four sections first of all, the parameters measured from the patient and transmitted, second the signal process and conversion to digital form; third deciding with the assistance of an rule wherever they obtained signal values ar compared with the quality values and eventually the transmission of the condition of the patient to the doctor. The construct of this paper is builds upon the mixing of wireless communications into medical applications to revolutionize personal attention. The target of this project is to create a wireless heart beat observance system victimization GSM Technology that may doubtless be an integral a part of a set of private attention appliances for a large-scale remote patient observance system. As its name implies this is often a Patient observance system, with a feature of causing SMS to doctor and patients relative in event of emergency, thus the system will be used at hospitals yet as reception. Remote patient observance won't solely redefine medical care however additionally work, home, and recreational activities. The selection of sensors in several cases is that the most essential step whereas making observance systems. Implementing completely different situations (indoor or outside monitoring) demands deploying differing kinds of sensors. However, there are 2 major categories: wearable and non-wearable. The primary includes all devices that need contact with the Copyright to IJIRCCE DOI: 10.15680/IJIRCCE.2016. 0404086 6880



(An ISO 3297: 2007 Certified Organization)

#### Vol. 4, Issue 4, April 2016

patient's body so as to produce measurements. They will usually be connected to a special body components or integrated with some garments and represent, as an example, a standard article of jersey. A main reason for shut communication with person's body is peculiarity of the medical knowledge, measured by wearable sensors. The foremost extensive parameters are: vital sign, vital sign and temperature. It's doable in some cases to avoid victimization wearable devices for mensuration this knowledge, and use, as an example, sensors embedded in pillows or blankets; but this approach is very restricted in terms of usage and may solely use for observance at night. The second class contains all the sensors which will be fittingly accustomed give data regarding encompassing surroundings. In several things this knowledge will create a large impact for the analyses and play an important role in maintaining patient's health condition. One in every of the examples may be vital sign sensing element that was incorporated into a wireless platform and supply user among formation on vital sign level within the space. During this specific project it's embedded into the user's piece of apparatus (e.g. fire-fighter boot), but alternative ways that of usage aren't excluded. There's additionally a many range of techniques for posture recognition and activity measurements enforced with cameras integrated within the living surroundings. Sometimes non-wearable sensing elements ar combined into a sensor network that provides all reasonably data, acceptable for overall analysis, however at an equivalent time will considerably cut back patient's quality and observance space. At an equivalent time, one in every of the main aims of the project is to produce someone with a complicated system which is able to maintain his/her activity level together with outside activities (like searching or taking a promenade). The second sorts of sensors aren't capable of operating in terms of for good dynamic surroundings and thus cannot be used.

#### **II. RELATED WORK**

In [1] FPGA Implementation of advanced health care system victimization zig-bee enabled RFID technology: The accommodative VLSI style is an nascent trend to move from made-to-order custom microchip primarily based system to the soft core processor embedded among FPGA/CPLD owing to the exigent blessings like low NRE price, low time to plug, less hardware, wonderful style flexibility & amp; reprogram ability, low power consumption and high speed performance.[2]An Innovative Approach towards E-health in development of Tele diagnostic procedure System for Heart victimization GSM mobile communication Technology: The care infrastructure gaining betterment day by day beneath the shadow of E-health technologies, wherever victimization mobile phones have become an economical tool in observance and transmission totally different physiological signals. Therefore, it's ended that the internal organ sounds of a patient is transmitted from the distant areas to the health professional for the aim of designation several ill health of the patients.[3] Performance analysis of zig-bee primarily based wireless sensing element network for remote patient monitoring: With advances in electronic circuit miniaturization and micro-electromechanical systems (MEMS), wearable sensing element nodes is accustomed acquire physiological signals from patient's body and transmit them to a foreign location which may be accessed by the doctors.[4] Resource Aware Mobile primarily based Health observance: Monitoring heart diseases typically needs frequent measurements of graph (ECG) signals at totally different amount of the day, and at totally different things (e.g. traveling, and exercising). The results we've obtained well-tried that our approach provides the most effective (lowest) period of time for any combination of things as well as process speed, input size and network information measure.

#### **III.PROPOSED METHOD**

#### A. METHODOLOGY

The project is intended and developed for observation patients remotely employing a wireless communication system. It's to observe the temperature and rate of the patient and show the measured rate to the doctor through GSM technology. It conjointly includes that the patient will management the area devices like fan, light and tv from the bed itself by victimization robot based mostly movable through the Bluetooth protocol. The planned work designed victimization Spartan 3E FPGA and Xilinx ISE tool.



(An ISO 3297: 2007 Certified Organization)

### Vol. 4, Issue 4, April 2016

### B. BLOCK DIAGRAM

The transmitter section of the patient observation system are often shown within the Fig1.1 and therefore the receiver section of the observation system are often shown within the Fig1.2.

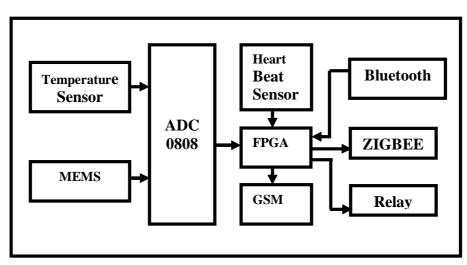


Fig 1.1 Transmitter section of patient monitoring system

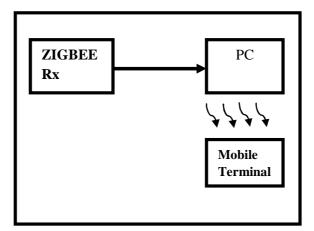


Fig 1.2 Receiver section of patient monitoring system

### A. MEMS SENSOR

MEMS sensing element is employed to sight the movement of the patient. Small electromechanical systems or MEMS area unit integrated small devices or systems combining electrical and mechanical elements .they are made-up mistreatment integrated circuit(IC) instruction execution techniques and may aim size from micrometers to millimeters. These systems will sense management and actuate on the small scale and performance singly or in arrays to get effects on the small scale.



(An ISO 3297: 2007 Certified Organization)

#### Vol. 4, Issue 4, April 2016

#### **B.** TEMPERATURE SENSOR

The LM35 series are preciseness integrated-circuit temperature sensors, whose output voltage is linearly proportional to the urologist (Centigrade) temperature. The LM35 so has a plus over linear temperature sensors graduated in ° Kelvin, because the user isn't needed to work out an outsized constant voltage from its output to get convenient Centigrade scaling. The LM35 doesn't need any external activity or trimming to produce typical accuracies of  $\pm 1/4^{\circ}$ C at temperature and  $\pm 3/4^{\circ}$ C over a full -55 to  $+150^{\circ}$ C temperature vary. Low value is assured by trimming and activity at the wafer level. The LM35's low output electric resistance, linear output, and precise inherent activity create interfacing to readout or management electronic equipment particularly simple. It is used with single power provides, or with and minus provides. Because it attracts solely sixty  $\mu$ A from it provide, it's terribly low self-heating, but zero.1°C in still air. The LM35 is rated to work over a  $-55^{\circ}$  to  $+150^{\circ}$ C temperature vary, whereas the LM35C is rated for a  $-40^{\circ}$  to  $+110^{\circ}$ C vary ( $-10^{\circ}$  with improved accuracy). The LM35 series is accessible packaged in tight TO-46 semiconductor unit packages, whereas the LM35C, LM35CA, and LM35D are offered within the plastic TO-92 semiconductor unit package. The LM35D is additionally offered in an 8-lead surface mount little define package and a plastic TO-220 package. The schematic of temperature sensing element is as shown in figure 1.3.

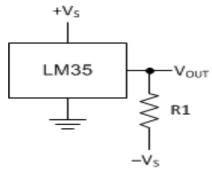
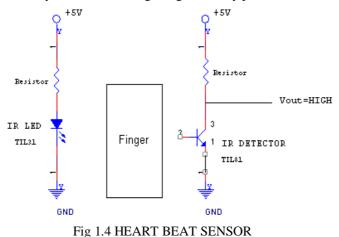


Fig 1.3 TEMPERATURE SENSOR

#### C. HEART BEAT SENSOR

This heart beat sensor (figure 1.4) is meant to offer digital output of warmth beat once a finger is placed within it. once the centre detector is functioning, the top-most semiconductor diode flashes in unison with every heartbeat. This digital output is connected to microcontroller on to live the Beats per Minute (BPM) rate. It works on the principle of sunshine modulation by blood flow through finger at every pulse.



#### D. FIELD PROGRAMMABLE ARRAY

A (FPGA) field-programmable gate array (figure1.5) is a semiconductor unit containing programmable logic parts known as "logic blocks", and programmable interconnects. Logic blocks is programmed to perform of basic logic gates like AND, and XOR, or a lot of advanced combinatory functions such as decoders or easy mathematical functions. In



(An ISO 3297: 2007 Certified Organization)

#### Vol. 4, Issue 4, April 2016

most FPGAs, the logic blocks additionally embrace memory components, which can be easy flip-flops or additional complete blocks of memory.

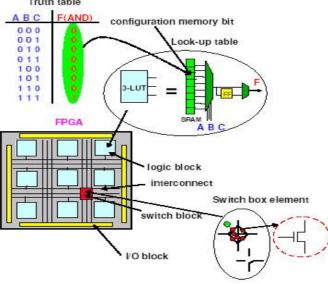


Fig 1.5 FIELD PROGRAMMABLE ARRAY

### E. ZIGBEE TRANSMITTER/RECEIVER

XBeeand XBee-PRO Modules (figure 1.6) were designed to satisfy Zigbee/IEEE 802.15.4 standards and support the distinctive desires of low-priced, low-power wireless sensing element networks. The modules need lowest power and supply reliable delivery of important knowledge between devices. The modules operate inside the philosophical system 2.4 GHz band and are pin-for-pin compatible with one another.

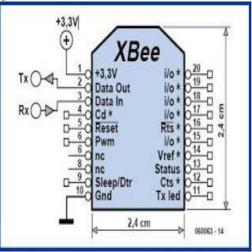


Fig 1.6ZIGBEE TRANSMITTER/RECEIVER

#### **V.RESULTS**

The VHDL coding which can be used to measure the heart beat rate and body temperature can be dumped into the FPGA. The measured heart beat rate and body temperature can be seen in the Visual Basic Software. The abnormal temperature and the body temperature rate can be sent to the dumped mobile number. The schematic of the hardware



(An ISO 3297: 2007 Certified Organization)

### Vol. 4, Issue 4, April 2016

components i.e. patient monitoring system, transmitter section and receiver section is shown in figure 1.7, 1.8 and 1.9 respectively.

SSM Patient Monitoring System	
START GSM STOP GSM	NORMAL!
Temperature 100.4 Deg F Doctor	S No: 9000094433
Temperature Set Point 110 Heart beat Set Point 120	
9( 9) w	Exit Waiting for Message

Fig 1.7 PATITENT MONITORING SYSTEM



Fig 1.8 RECEIVER SYSTEM



(An ISO 3297: 2007 Certified Organization)

## Vol. 4, Issue 4, April 2016



#### FIG 1.9 TRANSMITTER SYSTEM

### VI. CONCLUSION

Thus the heart beat rate and body temperature can be measured. The patient can control the room devices like Fan, Light etc., using Bluemote application in the android mobile. This can also measures the fall detection of the patient. Here parallel communication is possible and efficiency increased using FPGA Spartan 3E.

#### REFERENCES

[1] FPGA Implementation of advanced health care system using zigbee enabled RFID technology, Joyashree Bag, Subhashis Roy, SubirKumar Sarkar, IEEE, Dept. of ETCE, Jadavpur University, Kolkata

[2] An Innovative Approach towards E-health in development of Tele Auscultation System for Heart using GSM mobile communication Technology, Syed Faraz Jawed, Muhammad OwaisKhan, OsamaMazhar NED University of Engineering and Technology Karachi, Pakistan

[3] Performance analysis of zigbee based wireless sensor network for remote patient monitoring, Rinki Sharma, Shreyas K. Gupta, Suhas K.K. and G. SrikanthKashyap Department of Computer Engineering, M.S.Ramaiah School of Advance studies

[4] Resource Aware Mobile Based Health Monitoring, Mohammad M. Masud, Mohamed Adel Serhani, and AlramzanaNujumNavaz.